FSSE 2015 Snapshot



University of West Georgia

A Summary of Faculty Results

Student engagement represents two critical features of collegiate quality. The first is the amount of time and effort students put into their studies and other educationally purposeful activities. The second is how institutional resources, courses, and other learning opportunities facilitate student participation in activities that matter to student learning. FSSE surveys faculty who teach at least one undergraduate course in the current academic year. This Snapshot is a concise collection of key findings from your institution's FSSE 2015 administration. We hope this information stimulates discussions about the undergraduate experience. Additional details about these and other results appear in the Frequencies and FSSE-NSSE Combined reports.

High-Impact Practices

Due to their positive associations with student learning and retention, special undergraduate opportunities are designated "high-impact." The first figure at right compares the percentage of your faculty who believed it was "Very important" or "Important" for undergraduates at your institution to participate in High-Impact Practices before they graduate. The second figure summarizes faculty participation in three selected High-Impact Practices in a typical week.

Faculty Values for High-Impact Practice Participation Learning Community 34% Service-Learning 51% **Research with Faculty** 58% Internship or Field Experience 84% Study Abroad 46% **Culminating Senior Experience** 83%

Note: Percentage of faculty responding "Very important" or "Important"

Faculty Participation in High-Impact Practices

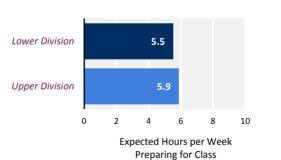
Research with Faculty ^a	37%	
Internship or Field Experience ^a	29%	
Service-Learning ^b	42%	
a Percentage of faculty responding "Yes" to	o participation	

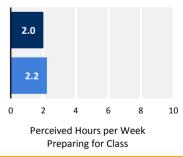
b. Percentage of faculty responding that at least "Some" of their courses include a

service-learning component

Time Spent Preparing for Class

These figures report the average weekly class preparation time your faculty expected students to spend, and the average amount of time they perceived students actually spent, in the faculty's selected course sections.





Reading and Writing

These figures summarize the number of hours your faculty expected students to spend reading, and the average number of pages of assigned writing, for the faculty's selected course sections.

Note: The number of pages of assigned writing is an estimate calculated from three separate survey questions





30

20

Writing

40

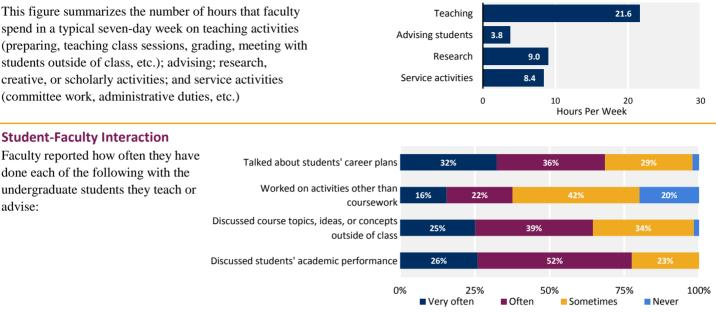
50

FSSE faculty survey of student engagement

FSSE 2015 Snapshot

University of West Georgia

Time Allocation



Supportive Environment

Faculty reported how important it was to them that your institution *increase* its emphasis on each of the following:

(Sorted highest to lowest)	Percentage of Faculty Responding "Very Important" or "Important"		
Students spending significant amounts of time studying and on academic work	94%		
Providing support to help students succeed academically	89%		
Students using learning support services (tutoring services, writing center, etc.)	87%		
Providing support for students' overall well-being (recreation, health care, counseling, etc.)	79%		
Encouraging contact among students from different backgrounds (social, racial/ethnic, religious, etc.)	79%		
Helping students manage their non-academic responsibilities (work, family, etc.)	70%		
Students attending events that address important social, economic, or political issues	67%		
Providing opportunities for students to be involved socially	58%		
Students attending campus activities and events (performing arts, athletic events, etc.)	55%		

Administration Details

IPEDS: 141334	

Class Level	Lower Division	Upper Division	Other	Missing
Count	111	121	5	22
Percentage	43%	47%	2%	8%
~ · · · ·			D (11	

See your Administration Summary and Respondent Profile reports for more information.

Additional Questions

Your institution administered the following additional question set(s):

Experiences with Writing

Scholarship of Teaching and Learning

Refer to your FSSE 2015 Topical Module report(s) for results.

What is FSSE?

FSSE, a complementary survey to the National Survey of Student Engagement, collects information annually at hundreds of fouryear colleges and universities from faculty who teach at least one undergraduate course in the current academic year. The results provide information about faculty expectations for student engagement in educational practices that are empirically linked with student learning in development. Institutions use their data to identify aspects of the undergraduate experience that can be improved through changes in policy and practice. For more information, visit our website: fsse.indiana.edu